ENGINEERING TOMORROW

Danfoss

Data Sheet

Gauge valve Type **SNV-ST** and **SNV-SS**

For servicing of heavy-duty industrial refrigeration applications





SNV stop gauge are designed as service valves with a very sturdy construction. SNV-ST are made in steel approved for low temperature operations, SVA-SS are stainless steel versions.

SNV valves have internal backseating (metal to metal), enabling the spindle seal to be replaced while the valve is still under pressure.

SNV-ST and SNV-SS are available in standard branch length configuration as well as extended branch configuration, with extension length versions from 50 to 150 mm.

Danfoss

Features

- Applicable to HCFC, non flammable HFC, R717 (Ammonia), R744 (CO $_2$) and hydrocarbons
- Suitable for "heavy duty" industrial applications including high pressures and wide temperature range
- The SNV-ST and SNV-SS valves have backseating (metal to metal)
- Compact and light valve for easy handling and installation
- No special flow direction required
- Provide high flow characteristics
- Each valve type is clearly marked with type and size
- Housing and bonnet material is low temperature steel (stainless steel for SNV-SS) according to requirements of the Pressure Equipment Directive and other international classification authorities
- Valve safety is enhanced with the spindle being secured such that it cannot be unscrewed
- Standard versions available with Max. operating pressure ranges:
- $^\circ$ 52 bar / 754 psig Valves
- 65 bar / 943 psig Valves
- $\circ~~$ 140 bar / 2030 psig Valves
- Full temperature range:
- -60 150 °C (200°C) / -76 302 °F (392°F)
- Classification: DNV, CRN, BV, EAC etc.



Portfolio overview

SNV-ST and SNV-SS offers numerous configurations and connections as well as versions for high-pressure applications, as shown in table.

Versions with different properties may be produced to order. Contact Danfoss for further information about made to order products.

Figure 1: SNV-ST



Table 1: SNV-ST and SNV-SS options

Description	SNV-ST	SNV-SS
Configuration	Standard Extended branch	Standard Extended branch
Valve body/connection material	Steel	Stainless steel
Equipment	Cap Handwheel	Сар
Connection standard	ANSI/ASME B1.20.1 DIN 3861 DIN 3901 EN 10220 ISO 228-1 ISO 7-1	ANSI/ASME B1.20.1 EN 10220 ISO 228-1
Bottom branch connection type	Butt weld Cutting ring G NPT R	Butt weld G NPT
Side branch connection type	Cutting ring G NPT Rc UNF	G NPT
Special connections	Manometer connection	Manometer connection
Max working pressure [bar]	52 bar 65 bar 140 bar	52 bar 65 bar 140 bar
Max working pressure [psig]	754 psig 943 psig 2030 psig	754 psig 943 psig 2030 psig
Packing format	Multi pack Industrial pack	Multi pack Industrial pack

O NOTE:

Not all combinations are possible. For an overview over standard code number properties, refer to Ordering chapter.



Media

Refrigerants

SNV-ST and SNV-SS valves are currently authorized by Danfoss for use with more than 70 R-numbers HCFC, non-flammable HFC, Ammonia, CO₂ and hydrocarbons.

New refrigerants

Danfoss products are continually evaluated for use with new refrigerants depending on market requirements.

When a refrigerant is approved for use by Danfoss, it is added to the relevant portfolio, and the R number of the refrigerant (e.g. R513A) will be added to the technical data of the code number. Therefore, products for specific refrigerants are best checked at store.danfoss.com/en/, or by contacting your local Danfoss representative.



Product specification

Pressure and temperature

Table 2: Pressure and temperature data

Temperature range	-60 °C – 150 °C / -76 °F – 302 °F
Maximum working pressure	Standard versions available with Max. operating pressure ranges: 52 bar / 754 psig Valves 65 bar / 943 psig Valves 140 bar / 2030 psig Valves

<u>Design</u>

Housing

Made of special steel, approved for low temperature operations

Spindle

Equipped with stainless steel spindle, which is ideal for O-ring sealing

Material specification

Table 3: SNV-ST and SNV-SS

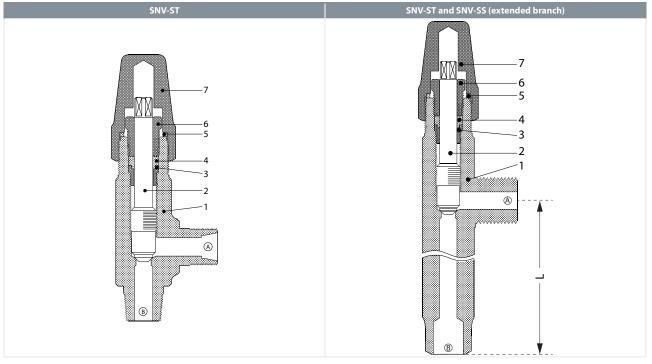


Table 4: Material specification according to standards

No.	Part	Material	EN	SIL	ASTM
		Steel	P285QH	SFL 2	LF2
1	Housing	Steel	EN 10222-4	G 3205	A350
		Stainless steel (SNV-SS)	XSCrNi18-10, 10088		AISI 304
2	Spindle	Stainless steel	X8CrNiS 18-9 EN 10088 DIN 17440 (SNV-SS only)	SUS 303	AISI 303
3	Locking ring	Steel			
4	Sealing ring	Teflon			
5	Seal cap gasket	Nylon			
6	Gland nut	Steel			
7	Seal cap	Steel			



Connections

Available with the following connections:

- CD Cutting ring
- MPT Male NPT thread (ANSI/ASME B1.20.1)
- FPT Female NPT thread (ANSI/ASME B1.20.1)
- R Male thread (ISO 7-1)
- Rc Female thread (ISO 7-1)
- G thread
- W Welding connection

For more details refer to Ordering chapter.

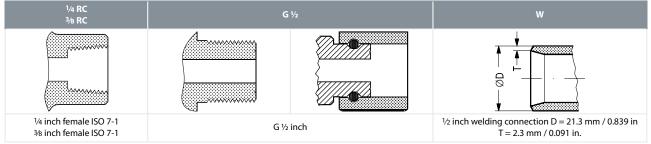
Table 5: Connections

CD 6	1⁄4 MPT	1⁄4 FPT	1⁄4 R
CD10	3∕8 MPT	3∕8 FPT	³⁄8 R
d _u is e xternal pipe diameter			
Cutting ring, DIN 3861 & DIN 3901 class L, d _u = 6 mm Cutiing ring, DIN 3861 & DIN 3901 class L, d _u = 10 mm	¹ /4 inch male NPT ANSI/ASME B1.20.1	¹ /4 inch female NPT ANSI/ASME B1.20.1	1/4 inch male ISO 7-1
	3⁄8 inch male NPT ANSI/ASME B1.20.1	³ /8 inch female NPT ANSI/ASME B1.20.1	3⁄8 inch male ISO 7-1

• NOTE:

Fittings not included

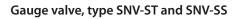
Table 6: Connections



Installation

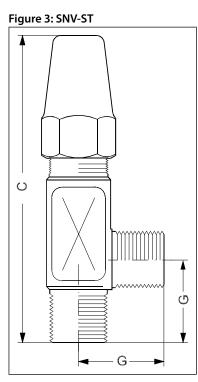
No special flow direction is required. The valve is designed to withstand high internal pressures. However, the piping system in general should be designed to avoid liquid traps and reduce the risk of hydraulic pressure caused by thermal expansion.

For further information refer to installation guide for SNV-ST and SNV-SS.





Dimensions and weights



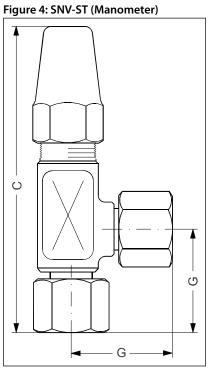


Table 7: SNV-ST Standard versions

Туре	Size	С	G	Weight
SNV-ST	mm	115	32	0.36 kg
2114-21	in.	4.53	1.26	0.79 lb
CNIV ST (Manamatar)	mm	127	45	0.56 kg
SNV-ST (Manometer)	in.	5.00	1.77	1.22 lb

Figure 5: Extended branch

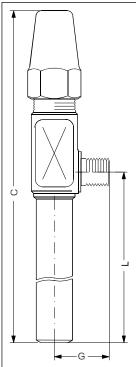




Table 8: Extended branch versions

Туре	Size	С	G	L	Weight
	mm	131	32	50	0.50 kg
	in.	5.16	1.26	1.97	1.102 lb
SNV-ST	mm	181	32	100	0.60 kg
3117-21	in.	7.13	1.26	3.94	1.32 lb
	mm	206	32	125	0.72 kg
	in.	8.11	1.26	4.92	1.587 lb
	mm	131	32	50	0.50 kg
SNV-SS	in.	5.16	1.26	1.97	1.102 lb
3147-33	mm	231	32	150	0.80 kg
	in.	9.09	1.26	5.91	1.763 lb

O NOTE:

Specified weights are nominal, and may differ depending on actual configuration of the code number.



Ordering

SNV Steel

Table 9: SNV-ST to ANSI/ASME B1.20.1, Standard branch, 52 bar MWP

Туре	Spec. key	Bottom branch	Side branch	Equipment	Packing format*	Qty/pack	Code no.
SNV-ST	SNV-ST CD6-1/4MPT	1/4 NPT ext	Cutting ring 6 mm	Сар	Multi pack	12 pc	148B3742
SNV-ST	SNV-ST CD6-3/8MPT	3/8 NPT ext	Cutting ring 6 mm	Сар	Multi pack	12 pc	148B3744
SNV-ST	SNV-ST CD6-1/4MPT	¹ /4 NPT ext	Cutting ring 6 mm	Handwheel	Industrial pack	30 pc	148B4216
SNV-ST	SNV-ST CD10-1/4MPT	¹ /4 NPT ext	Cutting ring 10 mm	Сар	Multi pack	12 pc	148B3741
SNV-ST	SNV-ST CD10-3/8MPT	3/8 NPT ext	Cutting ring 10 mm	Сар	Multi pack	12 pc	148B3743
SNV-ST	SNV-ST 7/16UNF-1/4MPT	1/4 NPT ext	7/16 UNF ext	Сар	Industrial pack	30 pc	148B4230
SNV-ST	SNV-ST 7/16UNF-1/4MPT	1/4 NPT ext	7/16 UNF ext	Сар	Multi pack	12 pc	148B4566
SNV-ST	SNV-ST 3/8FPT-3/8MPT	3/8 NPT ext	3/8 NPT int	Cap	Multi pack	12 pc	148B3747
SNV-ST	SNV-ST 3/8FPT-3/8MPT	3/8 NPT ext	3⁄8 NPT int 3⁄8 NPT int	Сар	Industrial pack	30 pc	148B4181
SNV-ST	SNV-ST 3/8FPT-3/8FPT	3/8 NPT int		Cap	Industrial pack	30 pc	148B4225
SNV-ST	SNV-ST 3/8FPT-1/2MPT	1/2 NPT ext	3/8 NPT int	Сар	Industrial pack	30 pc	148B4233
SNV-ST	SNV-ST 3/8FPT-1/2MPT	1/2 NPT ext	3/8 NPT int	Cap	Multi pack	12 pc	148B4565
SNV-ST	SNV-ST 3/8FPT-3/8FPT	3/8 NPT int	3/8 NPT int	Сар	Multi pack	12 pc	148B4572
SNV-ST	SNV-ST 1/4FPT-1/4MPT	1/4 NPT ext	1/4 NPT int	Сар	Multi pack	12 pc	148B3746
SNV-ST	SNV-ST 1/4FPT-1/4MPT	¹ /4 NPT ext	1/4 NPT int	Сар	Industrial pack	30 pc	148B4180
SNV-ST	SNV-ST 1/4FPT-1/4FPT	1/4 NPT int	1/4 NPT int	Cap	Multi pack	12 pc	148B4568
SNV-ST	SNV-ST 1/4FPT-1/4MPT	1/4 NPT ext	1/4 NPT int	Cap, Adapter for ICS	Multi pack	6 pc	148B4772
SNV-ST	SNV-ST 1/2MPT-1/2MPT	1/2 NPT ext	1/2 NPT ext	Сар	Industrial pack	30 pc	148B4224
SNV-ST	SNV-ST 1/2MPT-3/8FPT	3/8 NPT int	1/2 NPT ext	Сар	Industrial pack	30 pc	148B4226
SNV-ST	SNV-ST 1/2MPT-1/2MPT	1/2 NPT ext	1/2 NPT ext	Сар	Multi pack	12 pc	148B4564

Table 10: SNV-ST to ANSI/ASME B1.20.1, Extended branch, 52 bar MWP

Туре	Spec. Key	Bottom branch	Bottom branch length	Side branch	Equipment	Packing format*	Qty/ pack	Code no.
SNV-ST	SNV-ST 1/4FPT-1/4MPT L100	1/4 NPT ext	100 mm / 4 in	1/4 NPT int	Cap	Industrial pack	20 pc	148B4232
SNV-ST	SNV-ST 1/4FPT-1/4MPT L100	1/4 NPT ext	100 mm / 4 in	1/4 NPT int	Cap	Multi pack	6 pc	148B4567
SNV-ST	SNV-ST 1/4FPT-W1/2 L100	Butt weld 1/2 in	100 mm / 4 in	¹ /4 NPT int	Handwheel	Industrial pack	30 pc	148B4408
SNV-ST	SNV-ST 1/4FPT-W1/2 L100	Butt weld $^{1\!\!/\!2}$ in ext	100 mm / 4 in	1/4 NPT int	Сар	Industrial pack	20 pc	148B4495

Table 11: SNV-ST to EN 10220, Extended branch, 52 bar MWP

Туре	Spec. Key	Bottom branch	Bottom branch length	Side branch	Equipment	Packing format*	Qty/ pack	Code no.
SNV-ST	SNV-ST G1/2-W1/2 L50	Butt weld 1/2 in	50 mm / 2 in	G 1⁄2A	Cap	Industrial pack	30 pc	148B4218
SNV-ST	SNV-ST G1/2-W1/2 L50	Butt weld 1/2 in	50 mm / 2 in	G ½A	Cap	Multi pack	12 pc 148B4570	
SNV-ST	SNV-ST G ¹ /2-W ¹ /2 L100	Butt weld 1/2 in	100 mm / 4 in	G 1⁄2A	Cap	Multi pack	6 pc	148B3769
SNV-ST	SNV-ST G ¹ /2-W ¹ /2 L100	Butt weld 1/2 in	100 mm / 4 in	G ½A	Cap	Industrial pack	30 pc	148B4211

Table 12: SNV-ST to DIN 3861, Standard & extended branch, 52 bar MWP

Туре	Spec. Key	Bottom branch	Bottom branch length	Side branch	Equipment	Packing format*	Qty/ pack	Code no.
SNV-S	T SNV-ST CD10-W ¹ / ₂ L100	Butt weld 1/2 in	100 mm / 4 in	Cutting ring 10 mm	Cap	Multi pack	6 pc	148B3768
SNV-S	T SNV-ST CD10-W ¹ / ₂ L100	Butt weld ½ in Cutting ring 10 mm	100 mm / 4 in	Cutting ring 10 mm	Cap	Industrial pack	30 pc	148B4210
SNV-S	SNV-ST CD10-CD10		Standard	Cutting ring 10 mm	Cap	Multi pack	12 pc	148B3740
SNV-S	SNV-ST CD10-CD10	Cutting ring 10 mm	Standard	Cutting ring 10 mm	Cap	Industrial pack	30 pc	148B4177

Table 13: SNV-ST to ISO 228-1, Standard, 52 bar MWP

Туре	Spec. Key	Bottom branch	Bottom branch length	Side branch	Equipment	Packing format*	Qty/ pack	Code no.
SNV-ST	SNV-ST G1/2-G1/2	G ½A	Standard	G ½A	Cap	Multi pack	12 pc	148B3745
SNV-ST	SNV-ST G ¹ /2 MAN	G ½A	Standard	G ½A	Cap Manometer conn.	Multi pack	6 pc	148B3778



Table 14: SNV-ST to ISO 7-1, Standard branch, 52 bar MWP

Туре	Spec. Key	Bottom branch	Side branch	Equipment	Packing format*	Qty/pack	Code no.
SNV-ST	SNV-ST Rc3/8-R3/8	R 3⁄8 ext	Rc 3⁄8 int	Сар	Industrial pack	30 pc	148B4227
SNV-ST	SNV-ST Rc1/4-R3/8	R 3⁄8 ext	Rc 1/4 int	Cap	Industrial pack	30 pc	148B4228
SNV-ST	SNV-ST Rc1/4-R1/4	R ¼ ext	Rc 1/4 int	Cap	Industrial pack	30 pc	148B4229

Table 15: SNV-ST to DIN 3901, Standard & extended branch, 65 bar MWP

Туре	Spec. Key	Bottom branch	Bottom branch length	Side branch	Equipment	Packing format*	Qty/ pack	Code no.
SNV-ST	SNV-ST CD10-CD10 65 bar	Cutting ring 10 mm	Standard	Cutting ring 10 mm	Сар	Multi pack	12 pc	148B6400
SNV-ST	SNV-ST CD10-W1/2 L100	Butt weld 1/2 in	100 mm / 4 in	Cutting ring 10 mm	Cap	Industrial pack	30 pc	148B4723

Table 16: SNV-ST to EN 10220 extended branch, 65 bar MWP

Туре	Spec. Key	Bottom branch	Bottom branch length	Side branch	Equipment	Packing format*	Qty/ pack	Code no.
SNV-ST	SNV-ST G1/2 W1/2 L125	W1/2	125/5 in	G1⁄2	Сар	Multi pack	12 pc	148B4571
SNV-ST	SNV-ST G1/2 W1/2 L125	W1/2	125/5 in	G1⁄2	Cap	Industrial pack	30 pc	148B4219

Table 17: SNV-ST to ANSI/ASME B1.20.1 / ISO 228-1, Standard branch, 140 bar MWP

Туре	Spec. Key	Bottom branch	Bottom branch length	Side branch	Equipment	Packing format*	Qty/ pack	Code no.
SNV-ST	SNV-ST 1/4FPT - 1/4MPT 140bar	1⁄4MPT	STD	1/4FPT	Cap	Multi pack	12 pc	148B0082
SNV-ST	SNV-ST G1/2 G1/2 140bar	G1⁄2	STD	G1/2	Cap	Multi pack	12 pc	148B0084

SNV Stainless steel

Table 18: SNV-SS to ANSI/ASME B1.20.1, Standard branch, 65 bar MWP

Туре	Spec. Key	Bottom branch	Side branch	Equipment	Packing format*	Qty/pack	Code no.
SNV-SS	SNV-SS 3/8FPT-3/8MPT	3/8 NPT ext	3/8 NPT int	Cap	Multi pack	6 рс	148B3750
SNV-SS	SNV-SS 3/8FPT-3/8MPT	3/8 NPT ext	3/8 NPT int	Cap	1 pack	30 pc	148B3986
SNV-SS	SNV-SS 1/4FPT-1/4MPT	1/4 NPT ext	1/4 NPT int	Сар	Multi pack	6 рс	148B4771
SNV-SS	SNV-SS 1/4FPT-1/4MPT	1/4 NPT ext	1/4 NPT int	Сар	1 pack	6 рс	148B4783
SNV-SS	SNV-SS CD 10 -CD 10	CD10	CD10	Сар	MULTI	6 рс	148B4693

Table 19: SNV-SS to EN 10220, Extended branch, 65 bar MWP

Туре	Spec. Key	Bottom branch	Bottom branch length	Side branch	Equipment	Packing format*	Qty/ pack	Code no.
SNV-SS	SNV-SS G1/2-W1/2 L50 65 bar	Butt weld 1/2 in	50 mm / 2 in	G 1/2A	Cap	Multi pack	6 pc	148B4581
SNV-SS	SNV-SS G1/2-W1/2 L150 65 bar	Butt weld 1/2 in	150 mm / 6 in	G 1/2A	Cap	Multi pack	12 pc	148B4582
SNV-SS	SNV-SS G1/2-W1/2 L50 65 bar	Butt weld 1/2 in	50 mm / 2 in	G 1/2A	Cap	Industrial pack	30 pc	148B4784
SNV-SS	SNV-SS G1/2-W1/2 L150 65 bar	Butt weld 1/2 in	150 mm / 6 in	G 1/2A	Cap	Industrial pack	30 pc	148B4785

Table 20: SNV-SS to ISO 228-1, Standard branch, 65 bar MWP

Туре	Spec. Key	Bottom branch	Side branch	Equipment	Packing format*	Qty/pack	Code no.
SNV-SS	SNV-SS G ¹ /2 MAN	G ½A	G ½A	Cap Manometer conn	Multi pack	брс	148B6545

***Packing format definitions**

- Multi pack items can be ordered as 1 pc and up to the specified number of items pr multi pack. Each item is packed together with relevant documentation in individual packages.
- Industrial pack contains the number of items specified. Items are not individually packed and can only be ordered in pack quantity. Documentation is on pack level, not on item level.



Accessories

т	уре	Connection type	Quantity	Code no.
	Weld nipple incl. union nut and O-ring	CD 10	1 pc.	148B3729
	Blind nut incl. gasket Blind nut SS incl. gasket	G 1/2	1 pc.	148H3450 148B4317
	CD 6 Cutting ring + union nut	CD 6	1 pc.	148B4182
			60 pcs.	148B4217
	CD 10 Cutting ring + union nut	CD 10	1 pc.	148B4183
			60 pcs.	148B4186
	Welding nipple (Al gaskets included)	G½ - ND6	2 pcs.	148B4184
	Adapter kit (Al gaskets included)	1/4" FPT - ½" G	1 pc.	148B3860
	Adapter kit (Al gaskets included)	3/8″ G - ½″ G	1 pc.	148B3861
	Seal cap & gasket - SNV-ST Seal cap & gasket - SNV-SS		1 pc.	148B4576 148B3269
	Plug and gasket	G½" (external)	1 pc.	148H3462



Certificates, declarations, and approvals

The list contains all certificates, declarations, and approvals for this product type. Individual code number may have some or all of these approvals, and certain local approvals may not appear on the list.

Some approvals may change over time. You can check the most current status at danfoss.com or contact your local Danfoss representative if you have any questions.

Туре	File name	Document type	Document topic	Approval authority
	UA.089.D.00188-17	UA Declaration	PED	LLC CDC EURO TYSK
	UA.TR-089.0993-17	Pressure - Safety Certificate	PED	LLC CDC EURO TYSK
SNV-ST	033F0691.AD	Manufacturers Declaration	RoHS	Danfoss
2114-21	033F0686.AG	Manufacturers Declaration	PED	Danfoss
	CRN.0C18678.513467890YTN	Pressure - Safety Certificate	CRN	TSSA
	19.10048.266	Marine - Safety Certificate	-	RMRS
SNV-SS	033F0691.AD	Manufacturers Declaration	RoHS	Danfoss
	033F0686.AG	Manufacturers Declaration	PED	Danfoss
	CRN.0C18678.513467890YTN	Pressure - Safety Certificate	CRN	TSSA
	19.10048.266	Marine - Safety Certificate	-	RMRS

Online support

Danfoss offers a wide range of support along with our products, including digital product information, software, mobile apps, and expert guidance. See the possibilities below.

The Danfoss Product Store



The Danfoss Product Store is your one-stop shop for everything product related—no matter where you are in the world or what area of the cooling industry you work in. Get quick access to essential information like product specs, code numbers, technical documentation, certifications, accessories, and more.

Start browsing at store.danfoss.com.

Find technical documentation



Find the technical documentation you need to get your project up and running. Get direct access to our official collection of data sheets, certificates and declarations, manuals and guides, 3D models and drawings, case stories, brochures, and much more.

Start searching now at www.danfoss.com/en/service-and-support/documentation.

Get local information and support



Local Danfoss websites are the main sources for help and information about our company and products. Find product availability, get the latest regional news, or connect with a nearby expert—all in your own language.

Find your local Danfoss website here: www.danfoss.com/en/choose-region.

Danfoss Learning



Danfoss Learning is a free online learning platform. It features courses and materials specifically designed to help engineers, installers, service technicians, and wholesalers better understand the products, applications, industry topics, and trends that will help you do your job better.

Create your Danfoss Learning account for free at www.danfoss.com/en/service-and-support/learning.

Spare Parts



Get access to the Danfoss spare parts and service kit catalog right from your smartphone. The app contains a wide range of components for air conditioning and refrigeration applications, such as valves, strainers, pressure switches, and sensors.

Download the Spare Parts app for free at www.danfoss.com/en/service-and-support/downloads.

Coolselector[®]2 - find the best components for you HVAC/R system



Coolselector[®]2 makes it easy for engineers, consultants, and designers to find and order the best components for refrigeration and air conditioning systems. Run calculations based on your operating conditions and then choose the best setup for your system design.

Download Coolselector[®]2 for free at coolselector.danfoss.com.

Danfoss A/S Climate Solutions • danfoss.com • +45 7488 2222

Any information, including, but not limited to information on selection of product, its application or use, product design, weight, dimensions, capacity or any other technical data in product manuals, catalogues descriptions, advertisements, etc. and whether made available in writing, orally, electronically, online or via download, shall be considered informative, and is only binding if and to the extent, explicit reference is made in a quotation or order confirmation. Danfoss cannot accept any responsibility for possible errors in catalogues, brochures, videos and other material. Danfoss reserves the right to alter its products without notice. This also applies to products ordered but not delivered provided that such alterations can be made without changes to form, fit or function of the product. All rademarks in this material are property of Danfoss A/S or Danfoss group companies. Danfoss and the Danfoss logo are trademarks of Danfoss A/S. All rights reserved.

Danfoss

ENGINEERING TOMORROW